

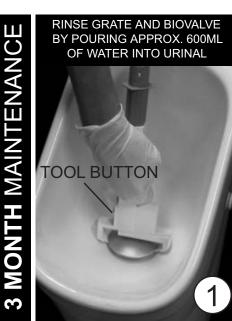
FROM BOWL



SPRAY CAROMA H₂ZERO CLEANER & DEODORISER ONTO BOWL



WIPE CLEAN AND DRY



PRESS TOOL BUTTON AND SLIDE PRONGS UNDER **GRATE**



RELEASE BUTTON AND ROTATE TOOL CLOCKWISE TO UNLOCK GRATE



PULL TOOL UP TO REMOVE **GRATE AND EXPOSE BIO-FRESH**



PRESS BUTTON AND ALIGN PRONGS WITH CLIP DETAIL ON BIO-FRESH

Maintenance and Service Guide Code No. 999730



RELEASE BUTTON



PULL TOOL UP TO REMOVE **BIO-FRESH AND DISPOSE**



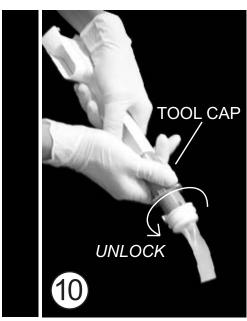
INSERT TOOL CAP AND LOCATE ON BIO-SEAL



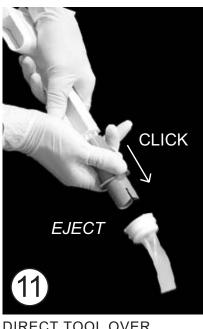
PUSH DOWN AND ROTATE TOOL CLOCKWISE TO **UNLOCK BIO-SEAL**



PULL TOOL UP TO EXPOSE **BIO-SEAL. POUR WATER** INTO URINAL TO CLEAN **PLASTIC WASTE**



ROTATE TOOL CAP **CLOCKWISE TO UNLOCK BIO-SEAL**




DIRECT TOOL OVER WASTE BIN, PUSH TOOL CAP TO **EJECT** BIO-SEAL



INSERT NEW BIO-VALVE AND ROTATE ANTI-**CLOCKWISE TO LOCK**



INSERT NEW BIO-FRESH AND LOCATE ONTO **BIO-SEAL**



LOCATE METAL GRATE AND ROTATE ANTI-**CLOCKWISE TO LOCK**





WaterWise Technologies International www.waterwisetech.net 828.252.8144

MAINTENANCE AND SERVICE GUIDE